
Week 2- A New Twist on an Old Tale

This week we focus on two perennial favorites, Greek Mythology and Tall Tales. Use this packet to help your child develop a love of these two treasured categories of children's literature. Remember, if your child struggles with reading, anything you read to them will be beneficial to their brain development and to their ability to read.

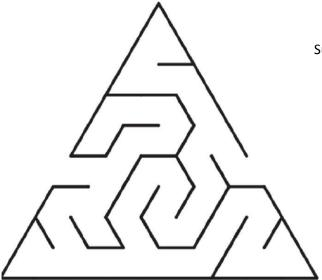
Build It: Labyrinth

Prehistoric labyrinths were used to trap malevolent spirits or for religious rituals. In Greek mythology, Daedalus constructed an elaborate labyrinth for King Menos of Crete to hold the Minotaur, a half-man, half-bull. Daedalus almost got trapped in his own labyrinth (which was really more like a maze), but Ariadne provided him with thread that he used to wind his way back out again.




Do you know the difference between a maze and a labyrinth? A maze is a complex branching puzzle through which the solver must find a route. This is different from a labyrinth, which has a clear path and is not meant to be difficult to navigate. Labyrinths have only one exit and entry; mazes might have several.

Make your own labyrinth by gluing cut up straws to a paper plate. You could also use string or yarn instead of straws. You can design it like a maze, but remember that a labyrinth only has one exit. When your pieces are dry, try going through your labyrinth with a marble or small ball. If you're not sure what kind of a design you would like, there are samples attached.



Suggested Books available from the library:

- ➤ The Battle of the Labyrinth by Rick Riordan
- 5 Worlds: The Red Maze by Mark Siegel
- The Maze of Bones by Rick Riordan
- Could You Escape the Paris Catacombs? An Interactive Survival Adventure by Matt Doeden



(Hint: start from the middle and try to get out)

Tall Tale Mad Lib

Once upon a time there was a		named
	noun	name
who was so	that he could _	
adjective		verb
the His favo	rite thing to do was	s
noun		verb
with the	. He had a	named
noun	animal	
who was so _	that it/he/she could	
name	adjective	
	in	
favorite activity	amount of tin	ne
They liked to play together,	especially	Whenever
	game	
they played	, the neigh	nborhood
same gam	e as before	
would hi	de under their	
profession	piece of furniture	
One day while they were p	laying, they found a	a
	mythical creature	
who was crying. Its _	was :	stuck in a
	body part	
and the	cou	ldn't get loose.
noun same	mythical creature as before	
So they and thought about what they cou	ıld do to help. Fina	lly,
		same animal as before
had an idea! "Let's some	onto its	s paw.
verb	noun	

Book suggestions – these titles are available from the library:

- ♣ Whoppers: Tall Tales and Other Lies by Alvin Schwartz
- ♣ American Tall Tales by Mary Pope Osborne
- ♣ The Whang Doodle: Folktales from the Carolinas by Jean Cothran
- ♣ John Henry by Bill Balcziak
- ♣ Three Strong Women: A Tall Tale from Japan by Claus Stamm
- ♣ Grandfather Tales: American-English Folk Tales by Richard Chase
- ♣ The People Could Fly: American Black Folktales by Virginia Hamilton

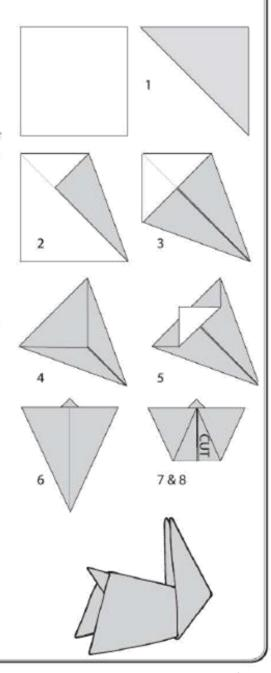
Make an Origami Rabbit

What you need:

- · square piece of origami paper
- scissors

What you do:

- Start with a square of origami paper, pattern side facing down. Fold the paper on the diagonal as shown. Then unfold.
- Take the right corner and fold it to the middle crease as shown.
- Repeat on the left side, folding the left corner and fold it to the middle crease.
- 4. Take the top corner and fold it down.
- Take the triangle-shaped flap and fold it partway back up. This makes the rabbit's tail.
- 6. Turn it over. The tail should be at the top.
- Take the bottom corner and fold it part of the way back up as shown.
- Cut the top flap from the tip to the fold. This makes the rabbit's ears.
- Turn it to the side and fold it in half so that the ears are on the outside.
- 10. Refold the ears slightly so that the ears stick up.



Book suggestions - these titles are available from library:

- Rabbit's Bad Habits by Julian Gough
- Zomo the Rabbit: A Trickster Tale from West Africa by Gerald McDermott
- The Adventures of Peter Rabbit by Beatrix Potter
- Flemish Giant Rabbit: The World's Biggest Bunny by Leon Gray
- Mr. Rabbit and the Lovely Present by Charlotte Zolotow

Borrowing books from the library is easy.

Just search the catalog from our website www.andersonlibrary.org, and place it on hold with your library card number. When your items are ready, you will receive a call, text, or email depending on how your account is set up.

Of course, if you'd rather come in and browse the stacks, just check the website for your library's hours of operation. When the library is closed, be sure to take advantage of our electronic resources.

Speaking of electronic resources, do you know about TumbleBooks? It's the app that reads books to your child! Simply download the TumbleBooks app to your phone or tablet, follow the instructions, and enter your library card number. There you'll find story books, ebooks, graphic novels, non-fiction books, National Geographic educational videos, puzzles and games, and more. TumbleBooks is a valuable resource for both struggling readers and kids who love books, and it's free from your Anderson County Library System!

